## **Sisukord**

Sales Ledger	3
1. Filters and filter options	3
2. Choices	
3. Links	4
4. Fine tuning	4
5. Samples	
5.1 Filtering options	

https://wiki.directo.ee/
Printed on 2025/07/07 11:14

2025/07/07 11:14 Sales Ledger



# Fix Me! This page is not fully translated, yet. Please help completing the

(remove this paragraph once the translation is finished)

# Sales Ledger

Sales ledger is a report, that shows customers, invoices and balance reports in chosen time period. It is possible to export the information into Excel and the reports can be saved.

#### 1. Filters and filter options

- **Customer** Customer's code on Document (invoice or proceeding).
- Orderer Orderer's code on Document (invoice or proceeding).
- Both- Customer and Orderer both in the document (invoice or proceeding).
- Customer salesman invoices where customer is marked and whom client card has selected salesman.
- Invoice salesman shows invoices that have salesman marked on Document.
- Account manager shows invoices that have account manager marked on Document.
- **Reg No** Customer's registration number.
- Class Customer's class on the Document. Can be separated interval with colon. Also takes into account additional customer classes.
- **D** account Customer's debt account on the invoice.
- **Time** the time of report.
- Object invoices that have selected an object in Document.
- **PP account** Customer's prepayment account.
- Status Status of the invoice.
- Range Document range.
- **Divide/Configure** distributes report summary overdue invoices sum by the temporal matter. E.g., divide by 3 x 7 shows expected proceedings for the last three and the next three weeks, based on payment term.
- Type invoice type
- **Currency** can be chosen currency e.g., invoices made with currency USD.
- Customer Datafield shows customers, who have been added a data field on the client card
- Customer Datafield includes searches according to the data field content.
- Total "total sums by" Customer, Class, Country, Salesman, Account manager, Reg no.
- Sorted by report can be sorted by conditions in the options Customer code, Customer name, Invoice No. Invoice Time. Invoice due date.

#### 2. Choices

• Only prepayment invoices - shows invoices that have been marked as prepayment on article.

- Only overdue shows only these invoices that are unpaid and overdue.
- **By Transaction time** report shows invoices according to the invoice transaction time not invoice creating time.
- **Currency** besides balance currency is added to the report. By the prepayment currency and currency together and compared to current rate.
- Customer data report shows customers address, phone number, fax number and e-mail.
- Invoice project report shows if the invoice has a project on row/rows.
- Orderer Report shows Orderer on the invoice.
- Show delivery name report shows delivery name on the invoice.

#### 3. Links

- Invoice No opens invoice
- Customer code opens customer card
- **To Pay** opens invoice balance
- Prepayment opens customer's prepayment list

### 4. Fine tuning

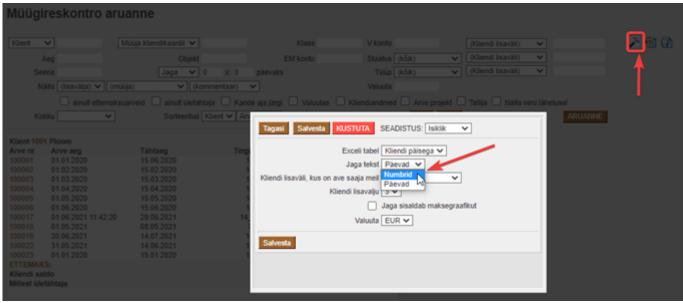


Picture(1)

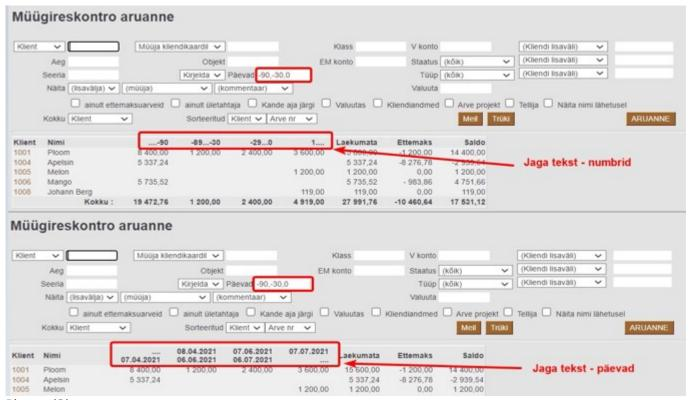
- **Setting** possibility to choose personal settings.
- Excel sheet (shortcut F12 or Alt+E) options: with customer information (same as on the screen), as table (allows to combine data from columns).
- Save report (shortcut Alt+A) save report to your own menu with selected name.
- Split label choices: numbers, days

https://wiki.directo.ee/ Printed on 2025/07/07 11:14

2025/07/07 11:14 5/8 Sales Ledger



Picture(2)



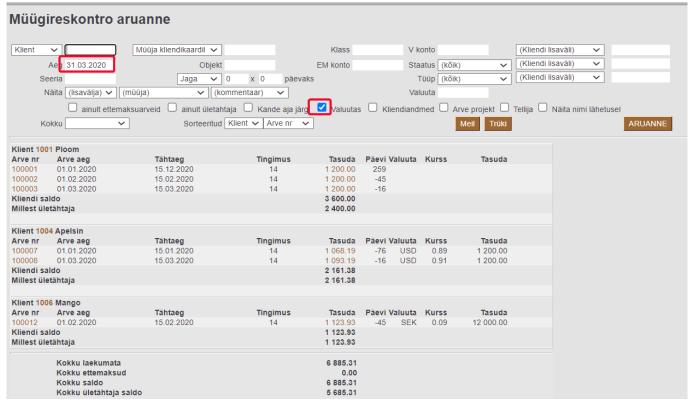
Picture(3)

- Customer datafield add the invoice receiver's e-mail
- Customer datafields choose 3,6,9 (amount of the data fields in the report)
- Currency EUR (default)

#### 5. Samples

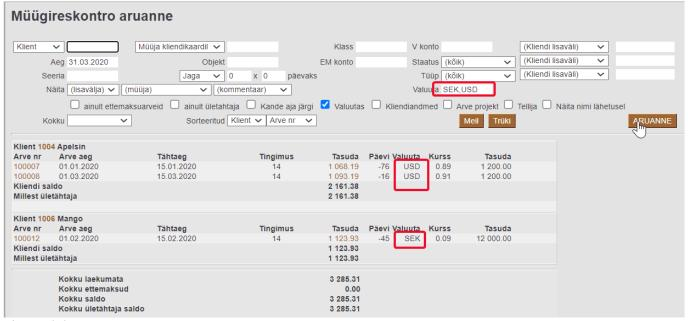
#### 5.1 Filtering options

5.1.1 Sales Ledger regular report with currency option:



Picture(4)

5.1.2 **Show only SEK and USD invoices** – for this selection separate currency codes with commas without space "SEK,USD". If you want to see only USD invoices then write "USD"



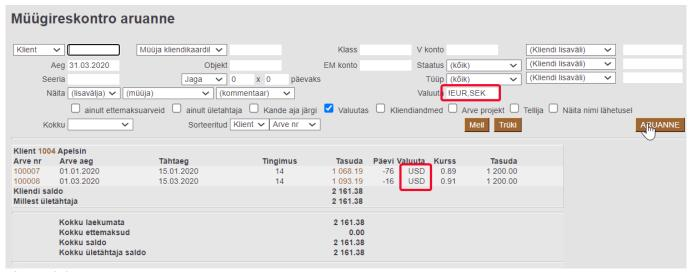
Picture(5)



Filtering with "comma" works also with Customer salesman/Invoice salesman.

5.1.3 **Don't show EUR and SEK invoices** – for this selection use exclusion mark "!" and add currency codes separated with commas. For example insert "!EUR,SEK" and the report shows only USD invoices. If you want to exclude only SEK invoices, then insert "!SEK"

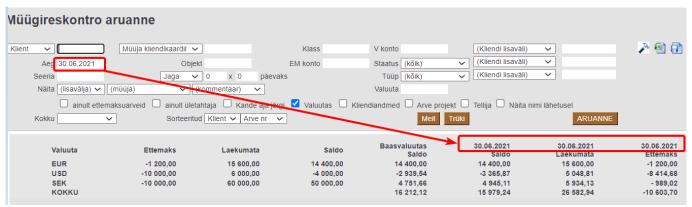
https://wiki.directo.ee/ Printed on 2025/07/07 11:14



Picture(6)

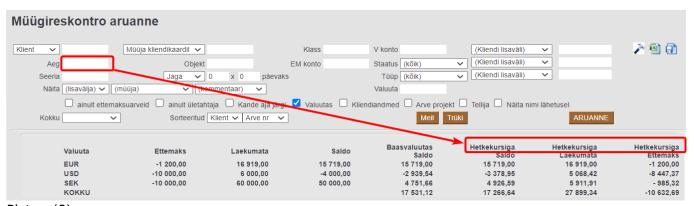
Filtering with exclusion mark "!" and "comma" works also with Customer salesman/Invoice salesman.

5.1.4 **<u>Date added and Currency selection</u>** – gives the report a balance divided between currencies and calculates prepayments with the currency rate, unpaid payments and balance.



Picture(7)

5.1.5 **<u>Date not added and currency selection</u>** – gives the report all the balance dividend between currencies and calculates prepayments with today's currency rate, unpaid payments and balance.



Picture(8)

Last update: 2021/07/30 21:23

From:

https://wiki.directo.ee/ - Directo Help

Permanent link:

https://wiki.directo.ee/en/mr\_aru\_reskontro?rev=1627669419

Last update: 2021/07/30 21:23



https://wiki.directo.ee/ Printed on 2025/07/07 11:14